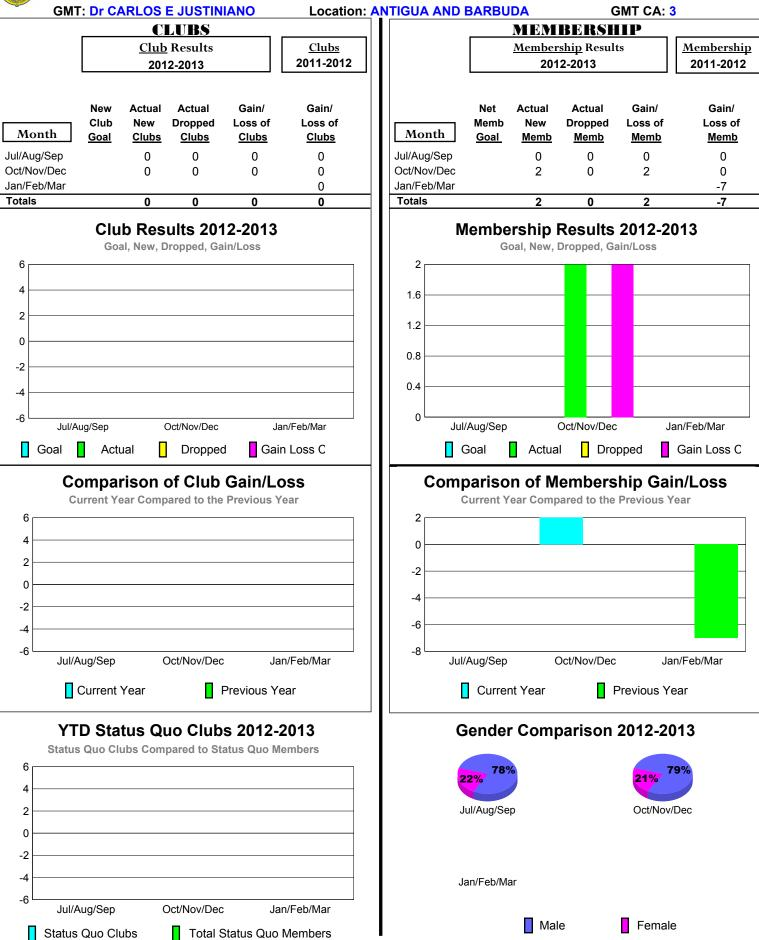
2012-2013 GMT Reports for District (or Undistricted) District 60 B ANTIGUA AND



-6

Jul/Aug/Sep

Status Quo Clubs

Oct/Nov/Dec

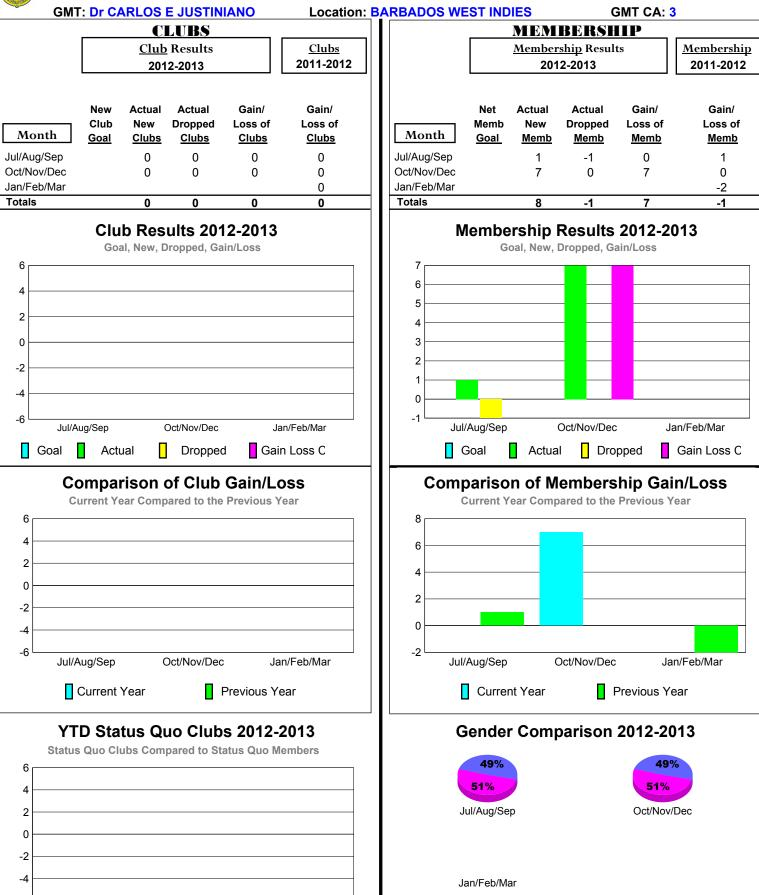
Jan/Feb/Mar

Total Status Quo Members

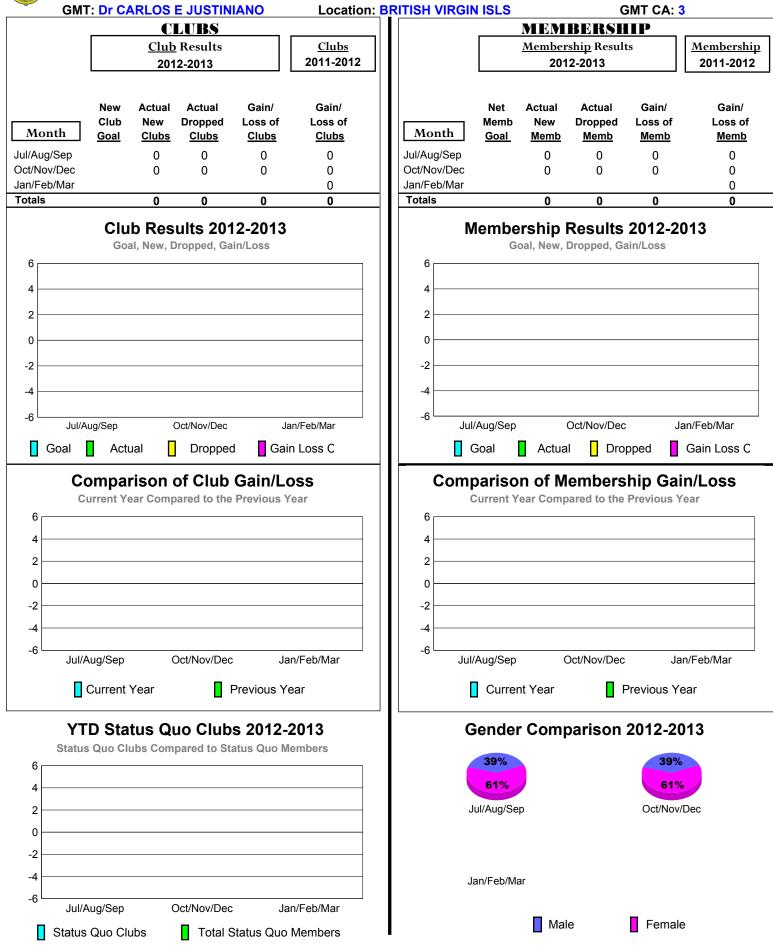
Male

Female

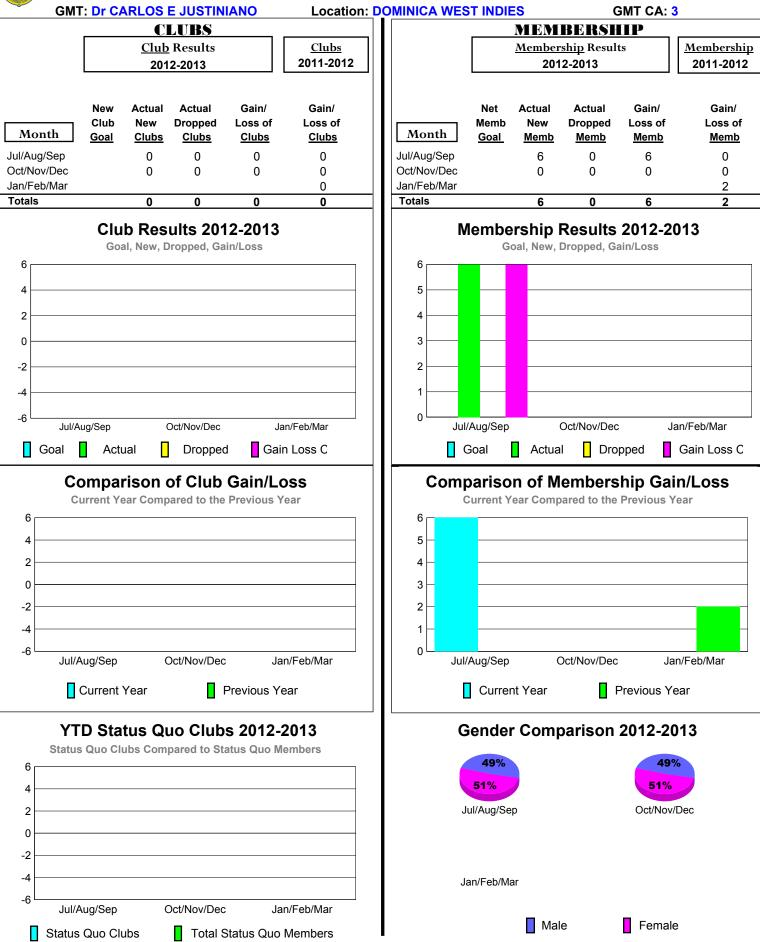
2012-2013 GMT Reports for District (or Undistricted) District 60 B BARBADOS



2012-2013 GMT Reports for District (or Undistricted) District 60 B BRITISH VIRGIN



2012-2013 GMT Reports for District (or Undistricted) District 60 B DOMINICA WEST





-6

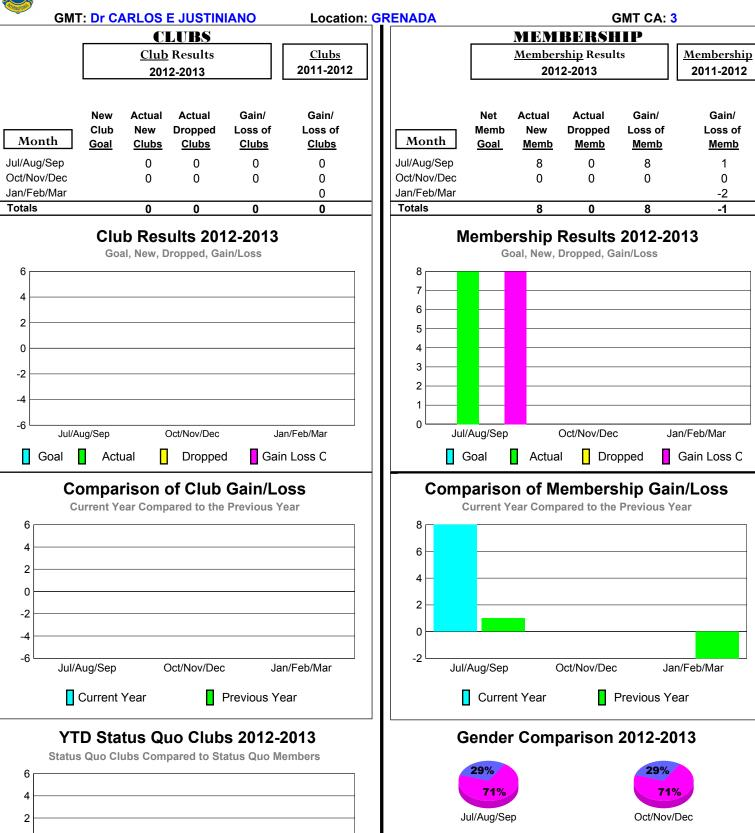
Jul/Aug/Sep

Status Quo Clubs

Oct/Nov/Dec

Jan/Feb/Mar

Total Status Quo Members



Jan/Feb/Mar

Male

2012-2013 GMT Reports for District (or Undistricted) District 60 B CAYMAN

-6

Jul/Aug/Sep

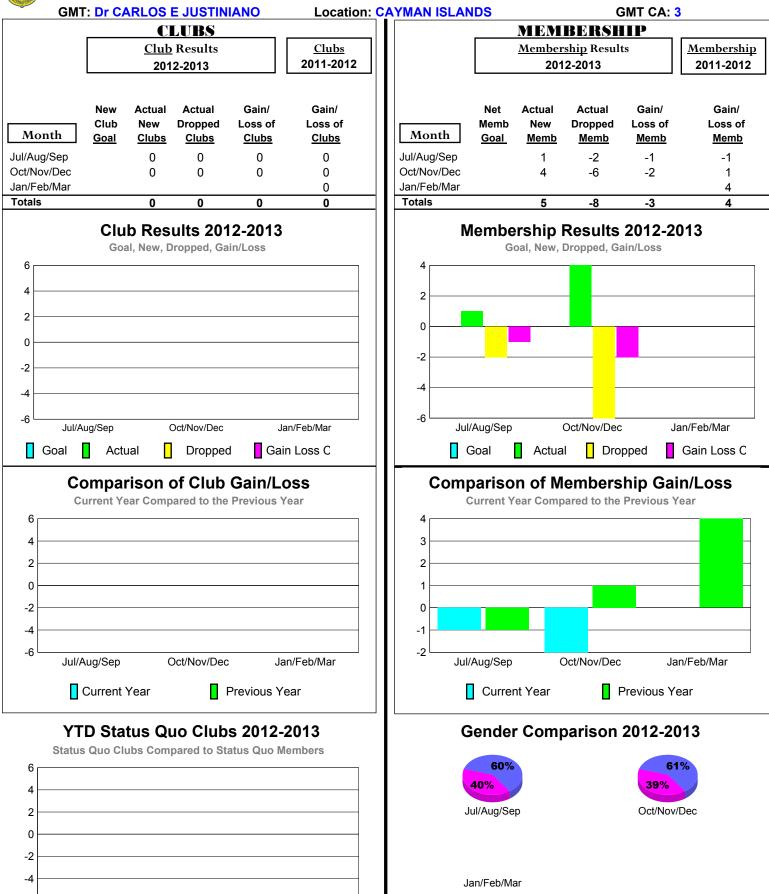
Status Quo Clubs

Oct/Nov/Dec

Jan/Feb/Mar

Total Status Quo Members

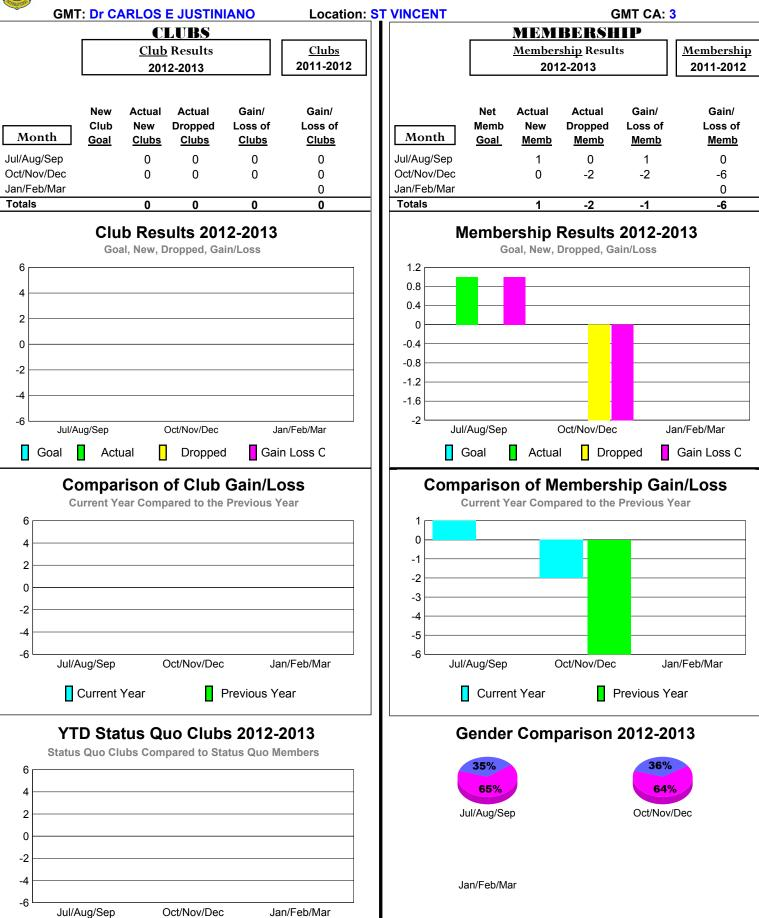
Male



Status Quo Clubs

Total Status Quo Members

2012-2013 GMT Reports for District (or Undistricted) District 60 B ST VINCENT



Male



-6

Jul/Aug/Sep

Status Quo Clubs

Oct/Nov/Dec

Jan/Feb/Mar

Total Status Quo Members

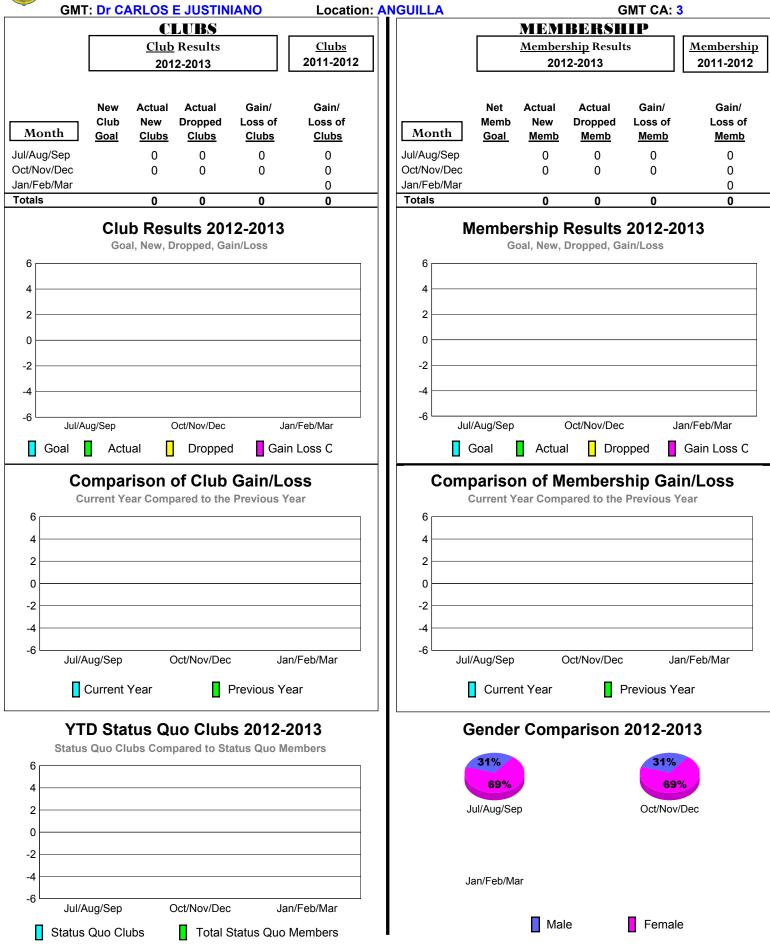


Jul/Aug/Sep

Jan/Feb/Mar

Male

2012-2013 GMT Reports for District (or Undistricted) District 60 B ANGUILLA



-6

Jul/Aug/Sep

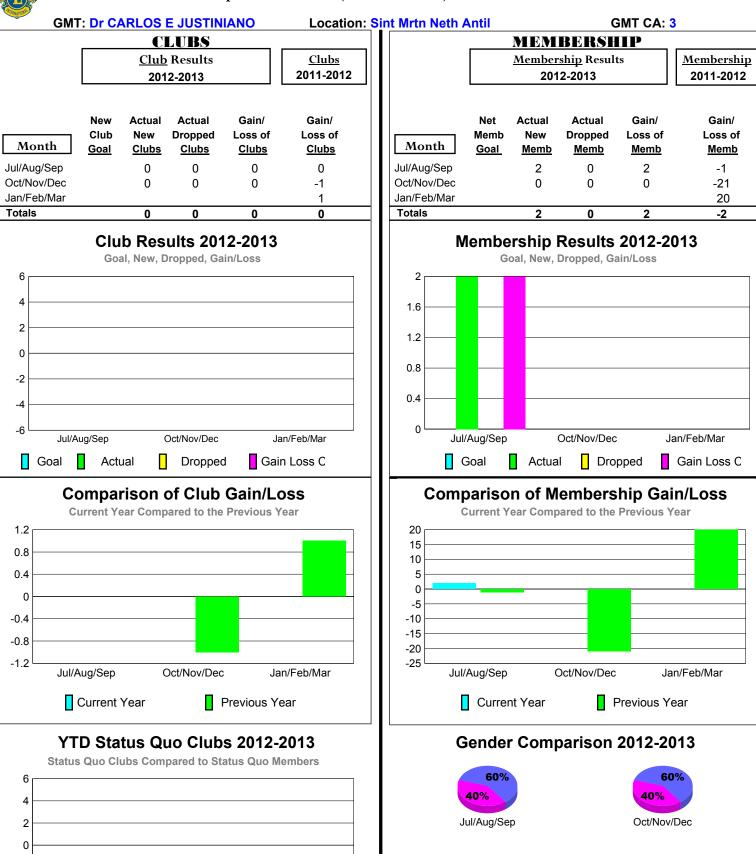
Status Quo Clubs

Oct/Nov/Dec

Jan/Feb/Mar

Total Status Quo Members

2012-2013 GMT Reports for District (or Undistricted) District 60 B Sint Mrtn Neth



Jan/Feb/Mar

Male



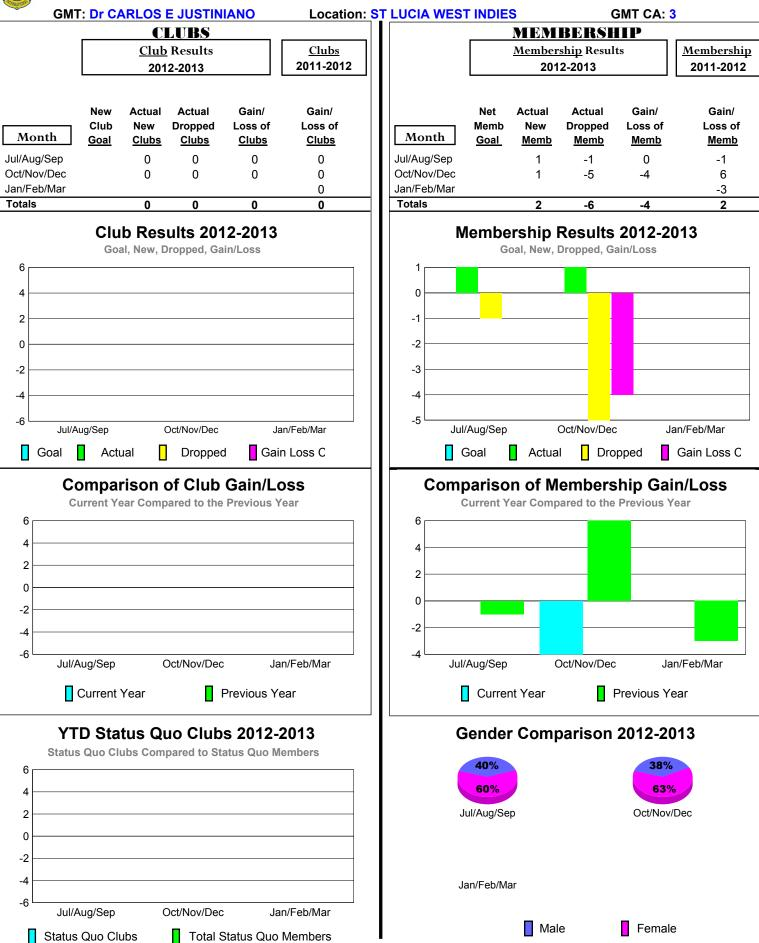
Status Quo Clubs

Total Status Quo Members

GMT: Dr CARLOS E JUSTINIANO Location: ST CHRISTOPHER NEVIS GMT CA: 3 **CLUBS MEMBERSHIP Club** Results Clubs **Membership** Results <u>Membership</u> 2011-2012 2012-2013 2011-2012 2012-2013 New Actual Actual Gain/ Gain/ Net Actual Actual Gain/ Gain/ Club **Dropped** Loss of Loss of New Dropped Loss of Loss of New Memb Month Month Goal Clubs Clubs Clubs Clubs Goal Memb Memb Memb Memb Jul/Aug/Sep 0 0 0 0 Jul/Aug/Sep 0 4 4 -1 Oct/Nov/Dec Oct/Nov/Dec 0 0 0 0 0 0 0 0 Jan/Feb/Mar Jan/Feb/Mar -9 0 Totals 0 0 0 Totals 4 0 -10 **Club Results 2012-2013** Membership Results 2012-2013 Goal, New, Dropped, Gain/Loss Goal, New, Dropped, Gain/Loss 6 3.5 3 2.5 2 0 1.5 -2 0.5 0 -6 Jul/Aug/Sep Oct/Nov/Dec Jan/Feb/Mar Jul/Aug/Sep Oct/Nov/Dec Jan/Feb/Mar Goal Gain Loss C Goal Actual Dropped Actual Dropped Gain Loss C Comparison of Club Gain/Loss Comparison of Membership Gain/Loss **Current Year Compared to the Previous Year Current Year Compared to the Previous Year** 6 2 4 0 2 -2 0 -4 -2 -6 -4 -8 -10 -6 Jul/Aug/Sep Oct/Nov/Dec Jan/Feb/Mar Jul/Aug/Sep Oct/Nov/Dec Jan/Feb/Mar Current Year Current Year Previous Year Previous Year YTD Status Quo Clubs 2012-2013 Gender Comparison 2012-2013 Status Quo Clubs Compared to Status Quo Members 34% 34% 6 66% 66% 4 Oct/Nov/Dec Jul/Aug/Sep 2 0 -2 -4 Jan/Feb/Mar -6 Jul/Aug/Sep Oct/Nov/Dec Jan/Feb/Mar

Male

2012-2013 GMT Reports for District (or Undistricted) District 60 B ST LUCIA WEST





-6

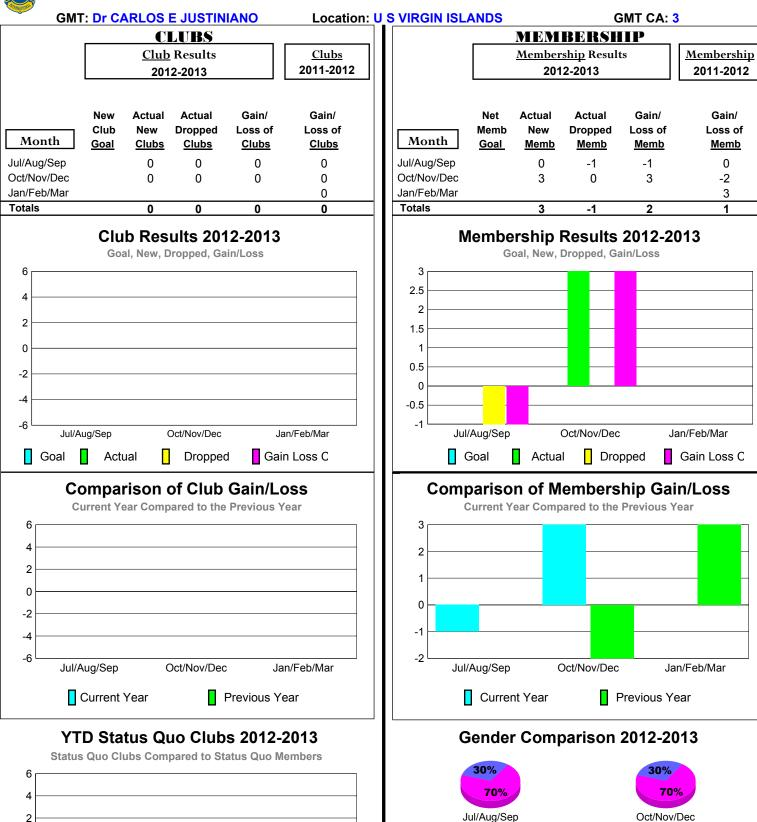
Jul/Aug/Sep

Status Quo Clubs

Oct/Nov/Dec

Jan/Feb/Mar

Total Status Quo Members



Jan/Feb/Mar

Male

2012-2013 GMT Reports for District (or Undistricted) District 60 B MONTSERRAT

